

# LZ-2290A Series

Computer-controlled, Direct-drive, High-speed, 1-needle, Lockstitch, Zigzag Stitching Machine



# LZ-2290A Series

A single LZ-2290A Series machine is extremely versatile and can perform many different stitching patterns.

# A single LZ-2290A Series machine is extremely versatile and can perform many different stitching patterns.

It comes in two different models, one with standard specifications and the other with an anti-material slip capability. For both models, there are two subclass models, i.e., the "minute-quantity lubrication type" and the "dry-head type", which eliminates oil stains on sewing products. You may select the best-suited model from the diversified subclasses according to your applications.

The machine is also provided with a newly-developed operation panel, the IT-100. With this operation panel, you can easily establish settings for stitch shapes and stitches, as well as conduct setup changing, thereby achieving further increased availability.



#### The machine is provided with many different stitching patterns.


- \*The machine is provided as standard with fourteen different basic zigzag stitching patterns grouped into eight different types. You can choose the zigzag stitching pattern you want directly on the operation panel (IT-100) of the machine body. The zigzag width, needle throw position and number of blind stitches can also be easily adjusted on the operation panel.
- \*A single unit is extremely versatile and can perform straight stitching, standard zigzag stitching, 2-step zigzag stitching, 3-step zigzag stitching, scallop stitching, and blind stitching. As a result, the system is available for a far wider range of applications.

#### **■** Sewing pattern

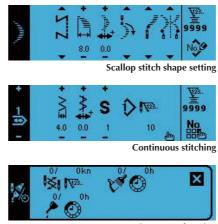
Name of	Straight stitch	Standard zigzag	2-step zigzag	3-step zigzag	Scallop (left)			Scallop (right)			Blind Blind		Custom		
pattern					Standard	Crescent	Equal- width	Equal- width	Standard	Crescent	Equal- width	Equal- width	stitch (left)	stitch (right)	pattern
Stitch pattern		<b>**</b>	<b>////</b>	$\wedge \wedge \wedge \vee$	MMMMM/	MMMM	MMMMM	MN	MMMMy	MMMMA	WWWW	NMY	V-V-V	$\Lambda\Lambda\Lambda$	
Number of stitches	1	2	4	6		24		12		24		12	3~2	250	Max. 500

# Advanced operation panel IT-100

- \*A liquid crystal display has been adopted. It displays stitch shapes, zigzag width and standard lines with pictographs and settings all together on one screen to improve operability of the panel.
- \*The machine has added capabilities that make the most out of the computer-controlled sewing machine functions, such as program stitching (constant-dimension sewing), cycle sewing and continuous sewing. With these capabilities, the machine is able to respond to sewing in various processes.
- \*Custom pattern data can be stored using the same USB memory. This enables the sharing of custom patterns, not only in one plant, but also among two or more sewing plants, by exchanging data via e-mail systems.



#### **Example of screen displays**



# Custom patterns can be created on the operation panel with ease.

- \*You can quickly create an original stitching pattern on the operation panel and then try to sew it on a trial basis.


  A wider variation in design enables the machine to respond to wider
- applications, such as foundations, ladies' wear and men's wear.

  \* The machine requires neither a programming device nor ROM writer.

#### Custom patterns

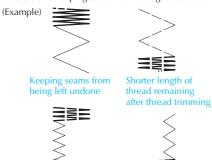
- Original sewing patterns can be quickly created and stored in memory.
- Max. 20 patterns, Max. 500 stitches/pattern.

#### (Example)



#### • Condense custom patterns \*Automatic reverse feed function is required.

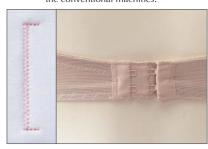
• The user can specify original condense custom patterns. This type of pattern is very effective at producing improved bartacks and keeping seams from being left undone.



Bartacks

• Start and end of sewing: A maximum of 20 different patterns, with a max. of 64 steps/pattern.

 The machine, with its automatic thread trimmer, is able to leave shorter thread after thread trimming as compared with the conventional machines.

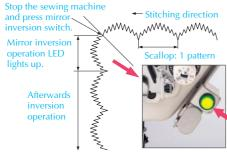


#### Abundant variation in stitching.

#### Mirroring of scallop stitches

- The machine produces beautifully finished scallop stitches on front part of a girdle. etc.
- For the scallop stitch, the starting position for sewing can be selected between the top and bottom of a scallop.

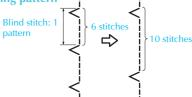
#### (Example)



Mirror inversion switch

#### Setting the number of stitches for a blind stitching pattern

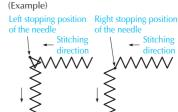
• The user can set the number of stitches for a pattern. (3 to 250 stitches.)



(Example)

#### Setting of the left and right stopping positions

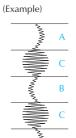
- The left and right stopping positions of the needle can be controlled.
- These settings are effective when performing corner stitching for label attachment or decorative stitching on the fronts of



#### Continuous stitching

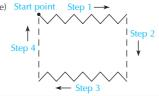
- Custom patterns can be joined.
- Max. 10 patterns, Max. 20 steps / pattern, and Max. 500 stitches / step

Pattern combining patterns A, C, B and C



#### Cycle sewing

- The machine is able to sew different patterns while changing them in sequence.
- Max. 10 patterns, Max. 20 steps / pattern, and Max. 500 stitches / step
   (Example) Start point Step 1 →



#### Program stitching

 As many as 20 different constant-dimension stitch patterns can be programmed.
 The maximum number of stitches that can be set for one step is 500.

#### Multi-layer stitching

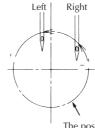
• It is used for reinforcing fastening stitches or bartacks.



#### Soft-texture seam quality.

- \*The thread tension mechanism, bobbin case and feed timing have been improved to produce soft-textured seams.
- \*The machine is equipped with a hook-driving shaft-offset mechanism which places the hook-rotating shaft off-center from the center of zigzag stroke of the needle. This mechanism allows the blade point of the hook to catch the needle thread every time regardless of the needle throwing direction. As a result, the machine is immune to sewing troubles such as stitch skipping and thread breakage, annoyances likely to occur with the conventional machine, especially when the needle throws to the right.

### ■ Hook-driving shaft offset mechanism



The position at which the blade point of the hook tacks the thread is almost uniform.

\* For the minute-quantity lubrication type hook, the inner hook is finished with titanium to keep it from becoming hot. The machine requires only a very small quantity of oil. This prevents oil stains on the material and the improves durability of the hook. In addition, the hook configuration is carefully designed to avoid needle breakage.



#### Newly developed larger-size machine head with a long arm.

#### Wider space under the arm

JUKI has developed a new high-long arm machine head one size larger than the head for the conventional lockstitch machine. With its wider area under the arm, the machine permits easy handling of the sewing material for improved operability. The shape of the jaw gives the operator a clear view of the area around the needle.

#### **Reduced noise and vibration**

The machine comes with a more rigid and well-balanced machine head frame. This, coupled with the direct-drive method, dramatically reduces the noise and vibration of the machine and helps reduce operator fatigue.

#### **Excellent basic performance.**

#### **Higher productivity**

\* In the standard zigzag stitching mode with the zigzag width set to 4mm, a frequently selected operating condition, the machine sews at a top speed of 5,000sti/min, that is the world's highest available speed as a computer-controlled zigzag stitching machine, to increase in productivity.

(The dry-head type and the anti-material-slip type machines are excluded.)

#### The maximum zigzag width: 10mm

- \* A zigzag width of as large as 10mm is possible for all types of stitch shapes.

  Sewing troubles such as stitch skipping or thread breakage will
  - never occur even when sewing at the maximum zigzag width.

    \* A gauge that supports 10mm is required.

#### **Increased feed amount**

- \* Since the machine supports the feed amount as large as 5mm, this single machine is able to handle various feed types from standard feed to coarse feed. The coarse feed is effective when sewing stretched elastic tapes in processes such as elastic tape attachment to waistbands in shorts. (For the anti-material-slip type machine, the maximum feed amount is 2.5mm.)
- \*The stitch dial is a stepless adjustable type. This enables fine adjustment of the feed amount.



The machine is provided as standard with a micro-lifter screw. This helps prevent material slippage or damages when using elastic materials.

Presser lifting screw




Attachment mounting seat Machine head hinge

LZ-2290A-SS-7

#### **Excellent maintainability.**

- \* The machine is structured without an oil pan. Oil is supplied from the oil tank installed on the machine to the hook and needle bar.
- In addition, the oil hole is located on the machine arm. This is quite helpful to female operators; since oiling can be carried out without tilting the machine head.
- \*Time and effort are conventionally required to remove the knee lifter and cover. This means the machine head can be easily tilted when cleaning the machine or performing maintenance.
- \*A safety switch is mounted on the machine head. If the machine is tilted with the power on, the safety switch is activated and disables the machine operation. In this disabled condition, the machine will never run even if you depress the foot pedal.



Designed with no oil pan (minute-quantity lubrication type)

### **Extensive product lineup for supporting many different processes**

	Dry-he	ad type	Minute-quantity lubrication type			
Туре	Without automatic thread trimmer	With automatic thread trimmer	Without automatic thread trimmer	With automatic thread trimmer		
Standard	LZ-2290A-DS	LZ-2290A-DS-7-WB	LZ-2290A-SS	LZ-2290A-SS-7-WB		
Standard	LZ-2290A-DS-0B	LZ-2290A-D3-7-VVD	LZ-2290A-SS-0B	LZ-2290A-33-7-VVD		
Anti-material elip canability	LZ-2290A-DU	17 22004 DU 7 W/P	17 22004 CLI	LZ-2290A-SU-7-WB		
Anti-material-slip capability	LZ-2290A-DU-0B	LZ-2290A-DU-7-WB	LZ-2290A-SU			

#### Proven thread trimming mechanism.

### Computer-controlled, Direct-drive, High-speed, 1-needle, Lockstitch, Zigzag Stitching Machine with Automatic Thread Trimmer

# Thread trimming mechanism notable for its simple structure and extremely reliable performance

- \*The knife-sliding method employed by the thread trimmer guarantees that the thread is cut regardless of the needle throw position.
- \* The knife unit is installed under the bed slide to offer easier maintenance.






# The machine is equipped as standard with a needle thread feeding device

- \* The machine comes with a needle thread feeding device that feeds the needle thread by only the required length at the beginning of sewing.
- \* The needle thread feeding device prevents stitch skipping and slip-off of the needle thread. It also greatly improves workability by shortening the thread remaining at the needle after it is trimmed.



# A push-button-type reverse feed switch is adopted

\*The newly adopted push-button-type reverse feed switch allows the operator to re-position buttons at desired locations. This prevents maloperation when the operator handles the material on the machine.



# Troubles are prevented at the beginning of sewing by keeping the bobbin thread tension low

\* The bobbin thread is retained at a low tension after thread trimming. This allows the thread to smoothly come off at the beginning of sewing, thereby preventing thread hitching and stitch gathering.

# The machine comes with a completely non-lubricated head to prevent oil stains on sewing products.

# Computer-controlled, Direct-drive, High-speed, 1-needle, Lockstitch, Zigzag Stitching Machine (dry-head type)

- \*The non-lubricated head will never scatter oil, promising cleanly finished sewing products free from oil stains.
- \* In addition, the machine and table will not be stained with oil during the gauge changing or maintenance on the machine such as cleaning.
- \* The machine offers a service speed of as high as 4,000sti/min for zigzag stitching. With this speed, the machine can be effectively used in various zigzag stitching processes.
- \*The newly developed special-race plastic hook offers increased durability and upgraded sewing capabilities. It responds beautifully to various types of thread. The hook helps the machine produce consistent high-quality, seams by eliminating changes in the thread tension caused by fluctuating oil levels.



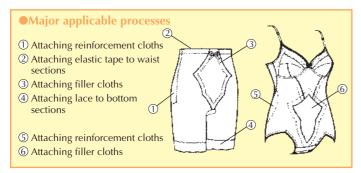


LZ-2290A-DS-7-WB

#### The machine prevents material slippage when using slippery materials.

# Computer-controlled, Direct-drive, High-speed, 1-needle, Lockstitch, Zigzag Stitching Machine (with anti-material-slip capability)

- \* Newly developed feed mechanism prevents the material slippage that is likely to occur when sewing slippery or elastic materials used for girdles or bodysuits.
- \* The machine never fails to produce beautiful, high-quality seams regardless of changes in the sewing material to fabrics such as power net and tricot.
  - (\*The effects of the machine may not be obvious on some types of materials.)
- \*The machine's bottom feed method prevents material slippage. Since the LZ-2290A-SU-7 is identical with the standard model in terms of its appearance and gauge parts, workability is entirely unaffected.





LZ-2290A-SU-7-WB

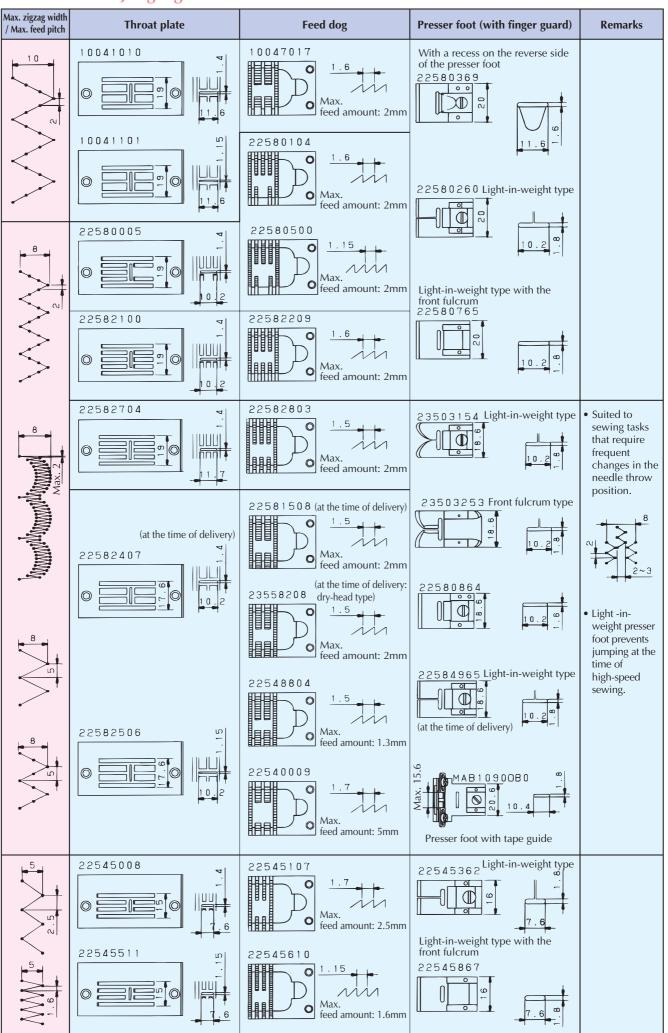
#### 

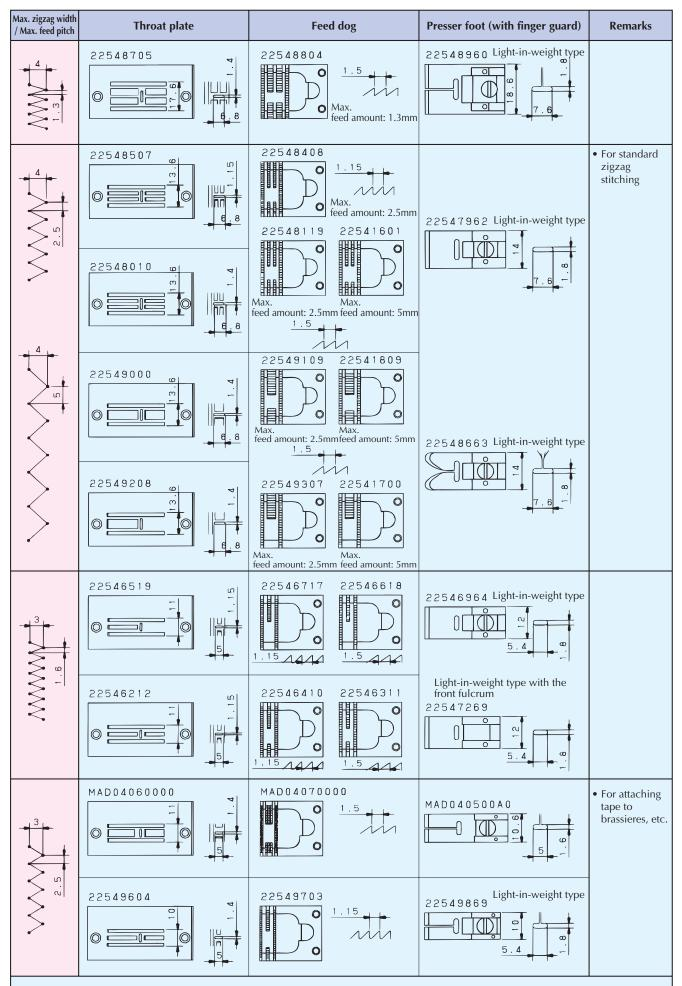
Computer-controlled, Direct-drive, High-speed, 1-needle, Lockstitch, Zigzag Stitching Machine with Automatic Thread Trimmer

LZ-2290A-SS-7-WB



#### **■** List of the major gauges





- Max. feed is 5 mm for the LZ-2290A-SS(-7). Since the max. feed is 2.5 mm for the LZ-2290A-SU(-7), gauges have to be selected with care.
- In addition to the above-listed ones, many different gauges and attachments for zigzag stitching are available. Please contact us for details.

#### Options

Model	Part No. Description			Features			
	400-10795	Automatic reverse feed kit		When this device is installed, the LZ-2290A-\(\subseteq\) (without automatic thread trimmer) can perform reverse feed operation. (The mirroring switch for scallop stitching is used as the pushbutton-type reverse feed switch.)			
_	400-03640 Optional switch kit			This handy switch is used to control various functions*. It is most effective when operating the machine in a standing position.  (*Needle up/down correction, 1-stitch correction, reverse-stitch correction auto lifter and thread trimmer, etc.)			
AK121	GAK-A21000B0	Auto-lifter (pedal-driven)		_			
	D1501-583-H00	Presser bar	Presser foot connecting components				
	D1502-583-H00	Presser connecting rod	(Replaceable presser bar)	The aforementioned parts are used when a lockstitching type presser foot is installed on the machine.			
	B1551-586-000	Presser foot connecting foot	Presser foot connecting	presser foot is installed on the machine.			
_	SS-7090910-TP	Screw	components				
_	225-26578	Hard-point hook		The blade point of this hook prevents abrasion.			

#### AK121 Auto-lifter (pedal-driven)



### Presser foot connecting components



\*Place a separate order for the presser foot

#### Non-rotary bobbin



★The non-rotary bobbin requires an exclusive hook, bobbin and bobbin case.

The non-rotary bobbin eliminates. irregular stitches which have a tendency to occur at some sewing speeds and bobbin-thread tension fluctuations which have a tendency to occur according to the bobbin thread remaing on the hook.

Since the bobbin thread is fed withou rotating the bobbin, the bobbin never idles.

#### **■** When you place orders

Please note when placing orders, that the model name should be written as follows:

0B

#### Without automatic thread trimmer

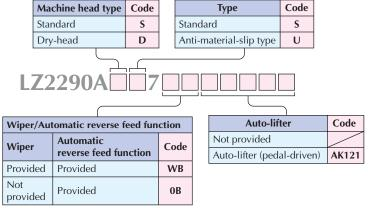
M	achine head type	Code		I'	ype		Code		
Sta	andard	<b>S</b> Standard				S			
Dı	y-head	D		Anti-material-slip type			U		
LZ2290A									
	Automatic rev	erse fee	ed fi	unction	Code				

For LZ-2290A-SU (anti-material-slip capability), select "Not provided."

Not provided

Provided

#### With automatic thread trimmer



• To order, please contact your nearest JUKI distributor.

#### **■** Specifications

Machi	ne head type	Dry-he	ad type	Minute-quantity lubrication type					
Model name	Without automatic thread trimmer	LZ-2290A-DS	LZ-2290A-DU	LZ-2290A-SS	LZ-2290A-SU				
Model name	With automatic thread trimmer	LZ-2290A-DS-7	LZ-2290A-DU-7	LZ-2290A-SS-7	LZ-2290A-SU-7				
Туре		Standard	Anti-material-slip capability type	Standard	Anti-material-slip capability type				
		4,000s	ti/min*	5,000sti/min*	4,500sti/min*				
Max. sewing spe	eed	(for standard zigzag stite has to be set to		(for standard zigzag stitching, the zigzag width has to be set to 4mm or less.)					
Max. zigzag wid	th	10min (in increments of 0.1min)							
Needle throw m	echanism	Computer-controlled							
Max. Stitch leng	th	5.0mm	2.5mm	5.0mm	2.5mm				
Wax. Stren leng		Stepless fine adjustment							
Lift of the presso	er foot	By hand: 5.5mm/By knee: 10mm							
Hook		Exclusive no-lu (plastic hook with speci	Ibricating hook al-purpose race surface)	DP hook (with titanium-treated inner hook)					
Thread take-up		Rotary type							
Needle (at the t	me of delivery)	438(Nm75), DP×5(#10)							
Number of patter	ns for standard stitching	8 types/14 patterns							
Custom pattern	Internal memory	Max. 20 patterns							
memory capacit	/ Laterided inclinory	Max. 999 patterns							
Max. number of		500 stitches/pattern							
Continuous stite		Max. 10 patterns, 20 step, 500 stitches/step							
Input function of		Provided as standard (operation panel: IT-100D)							
Bobbin thread v		Built-in machine head  Compact AC servomotor (direct-drive system)							
Machine head d	rive		Compact AC servomot	Minute-quantity lubrication to needlebar and					
Lubrication		No lubi	rication	hook (no oil pan system)					
Lubricating oil		JUKI New Defrix Oil No.1 (equivalent to ISO VG7)							
Distance from n	eedle to machine arm	300mm							
Bed size		517mm×178mm							
Power requirem Power consump		Single-phase 100~120V, 200~240V, 3-phase 200~240V/Power rating 600VA							
Total weight		98kg (without automatic thread trimmer) 100kg (with automatic thread trimmer)							

<sup>\* &</sup>quot;sti/min" stands for "Stitches per minute"







#### JUKI CORPORATION HEAD OFFICE



2-11-1, TSURUMAKI, TAMA-SHI, TOKYO 206-8551, JAPAN PHONE: (81) 42-357-2254 FAX: (81) 42-357-2274 http://www.juki.com

 $\begin{tabular}{ll} $\divideontimes$ Specifications and appearance are subject to change without prior notice for improvement. \end{tabular}$ 

\* Read the instruction manual before putting the machine into service to ensure safety.

\* This catalogue prints with environment-friendly soy ink on recycle paper.